# BExBG15 Xenon Beacon 15 Joule



# The flameproof BExBG15 xenon beacons are suitable for Zone 1, 2, 21 & 22 applications.

The BExBG15 15 Joule beacons are ideal for general signalling duties whilst their robust construction makes installation in the harshest of environments possible. Additional features include automatic synchronisation on multi-beacon systems and stainless steel guard and mounting bracket as

The BEx range features enclosures manufactured from corrosion proof, marine grade copper free LM6 aluminium which is phosphated and powder coated. All models have two M20 cable entries, large termination areas containing in & out terminals (Ex de version only) and an ingress protection of IP66/67 (Ex d) and IP66 (Ex de).

#### **Features**

- Automatic synchronisation on multi-beacon system.
- Beacons can be set to 'flip-flop' alternating mode with other units on multi-beacon systems.
- Xenon tubes mechanically secured against shock & vibration
- Glass lens & Stainless Steel guard
- Very large termination area.
- Ratchet adjustable stainless steel 'U' bracket.
- IN & OUT terminals (Ex de version only).

### **Approvals**

• ATEX certificate: KEMA 00ATEX2 006,

EN 60079-0: 2006, EN 60079-1: 2007,

EN 60079-7: 2003, EN 61241-0: 2006,

EN 61241-1:2004

IECEx certificate: IECEx KEM 10.0002.

IEC 60079-0: 2004 (Ed4), IEC 60079-1: 2007 (Ed6), IEC 60079-7: 2001 (Ed3), IEC 61241-0: 2004 (Ed1),

IEC 61241-1:2004 (Ed1)

GOST-R certificate: POCC GB.JB05.B03365

Inmetro certificate: 10-IEx-0010





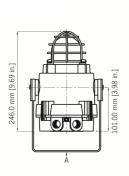


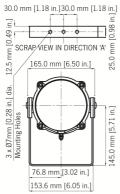


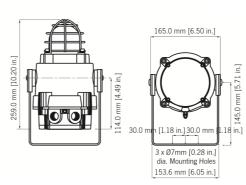












## **Specification**

optimum voltage.

Energy:	15 Joules (15Ws)			
Flash rate:	1Hz (60 fpm)			
Peak Candela:	1,500,000 cd - calculated from energy (J)			
Effective Intensity cd:	750 cd - calculated from energy (J)			
Peak Candela:	94,748 cd* - measured ref. to I.E.S.			
Effective Intensity cd:	444 cd* - measured ref. to I.E.S.			
Lens colours:	Amber, Blue, Clear, Green, Red & Yellow			
Voltages DC:	2 4vdc; 48vdc			
Voltages AC:	115vac; 230vac			
Ingress protection:	BG 15D : IP66/67 BG 15E : IP66			
Housing material:	Marine grade copper free LM6 Aluminium			
Housing finish:	Phosphated & powder coated finish - anti-corrosion.			
Colour:	RAL 3000 Red (others available on request)			
Cable entries:	Dual M20ISO (one stopping plug inc)			
Terminals:	0.5 to 2.5mm² cables.			
Line monitoring :	Min. 500 Ohm 2w, or 3k3 Ohm 0.5w res. or diode within Exd enclosure (dc versions).			
Tube life:	Emissions are reduced to 70% after 8 million flashes			
Weight:	DC:2.45kg/5.39lbs AC: 2.75kg/6.05lbs			
*All candela data is representative of performance with clear lens at				

# **Part Codes**

Part Code:	Classific ation:	:			
BExBG 15D**	ATEX / IECEx:				
	II 2G Ex d IIC T4 Ta50°C to +70°C				
	II 2G Ex d IIC T5 Ta50°C to +40°C II 2D Ex tD A21 IP67 T125°C based on max. Ta. 70°C				
		P07 1123 C Dased	OII IIIax. Ia. 70 C		
	GOST-R:	0.1 .5500			
	1ExdIICT4 Ta50° to +55°C DIP A21 Ta T4				
BExBG 15E**	ATEX / IECEx:	T- F000 t7000			
	II 2G Ex de IIC T4 Ta50°C to +70°C II 2G Ex de IIC T5 Ta50°C to +40°C				
	II 2D Ex tD A21 IP66 T125°C based on max.Ta 70°C				
		100 1120 0 50300			
	GOST-R: 2ExdelICT4 Ta50° to +55°C				
	DIP A21 Ta T4				
** \/-!+ 0					
-^ = Voltage & Ter	ns colour reference:				
Voltage options:	24DC, 48DC, 115AC, 230AC				
Lens colour	-AM (Amber)	-BL (Blue)	-CL (Clear)		
options:	, ,	, ,	, ,		
	-GN (Green)	-RD (Red)	-YW (Yellow)		
e.g: BExBG 15D1	15AC-AM				
Current Concu	mntion				
Current Consu	прион				

<b>Version:</b> 2 4V dc		Voltage: 20-28V dc	<b>Current:</b> 860mA
48V dc		42-54V dc	480mA
115V ac	50Hz/60Hz	+/-10%	360mA
2 30V ac	50Hz/60Hz	+/-10%	170mA